OMRON

Performance in touch with simplicity

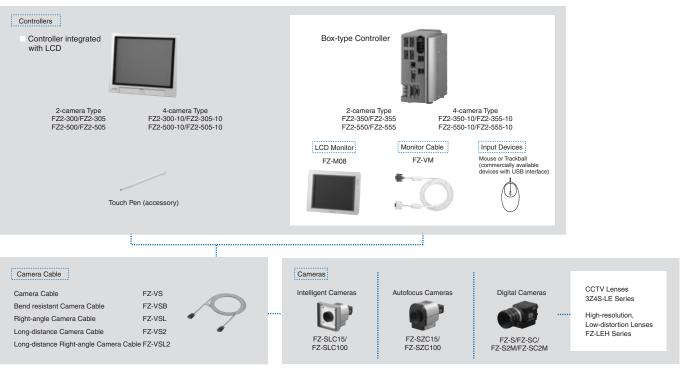
Xpectia

- True real colour system
- Intelligent and high resolution cameras
- Touch screen for easy operation
- Customization open & programmable
- Industry grade PC platform




Basic Configuration

FZ2 Series



*The FZ-SC2M/FZ-S2M Camera can be connected only to a FZ2-5 //FZ2-5 -10 Controller.



High-resolution, Low-distortion Lenses

Models

Lens model	FZ-LEH5	FZ-LEH8	FZ-LEH12	FZ-LEH16	FZ-LEH25	FZ-LEH35	FZ-LEH50	FZ-LEH75	FZ-LEH100
Appear- ance	42 dia. 38.7	34 dia. 41.6	34 dia. 37.0	33 dia. 36.5	33 dia. 39.5	34 dia. 36.5	34 dia: 55.0	36 dia. 51.0	42 dia. 70.0
Focal length	5 mm	8 mm	12.5 mm	16 mm	25 mm	35 mm	50 mm	75 mm	100 mm
Brightness	F2.8	F1.4	F1.4	F1.4	F1.4	F2	F2.8	F2.5	F2.8
Filter size	M40.5 P0.5	M27.0 P0.5	M34.0 P0.5	M40.5 P0.5					

Ordering Information

FZ2 Series

Item	Descriptions				Model	Remarks		
	Integrated	Can connect Cameras	Two-camera	NPN	FZ2-300	With touch pen		
	with LCD	other than 2-million-pixel	Controller	PNP	FZ2-305			
		Digital Camera	Four-camera	NPN	FZ2-300-10			
			Controller	PNP	FZ2-305-10			
		Can connect all Camera	Two-camera	NPN	FZ2-500			
		models	Controller	PNP	FZ2-505			
δ			Four-camera	NPN	FZ2-500-10			
Controllers			Controller	PNP	FZ2-505-10			
outro	Box-type	Can connect Cameras	Two-camera	NPN	FZ2-350	-		
ŏ		other than 2-million-pixel	Controller	PNP	FZ2-355			
		Digital Camera	Four-camera	NPN	FZ2-350-10			
			Controller	PNP	FZ2-355-10			
		Can connect all Camera	Two-camera	NPN	FZ2-550			
		models	Controller	PNP	FZ2-555			
			Four-camera	NPN	FZ2-550-10			
			Controller	PNP	FZ2-555-10			
	Intelligent	Narrow field of vision		FZ-SLC15	Camera + Zoom, Autofocus Lens +			
	Cameras	Wide field of vision		FZ-SLC100	Intelligent Lighting			
Ś	Autofocus	Narrow field of vision	Color		FZ-SZC15	Camera + Zoom, Autofocus Lens		
era	Camera	Wide field of vision			FZ-SZC100			
Cameras	Digital	300,000 Pixels	Monochrome		FZ-S	CCTV Lens required		
0	Camera		Color		FZ-SC			
		2 million pixels	Monochrome		FZ-S2M			
			Color		FZ-SC2M			
Lenses	High-resolutio	n, Low-distortion Lenses			FZ-LEH5/LEH8/ LEH12/LEH16/ LEH25/LEH35/ LEH50/LEH75/ LEH100	Only for 2-million-pixels Camera		
	CCTV Lenses				3Z4S-LE Series	_		
	Camera Cable)			FZ-VS	Cable length: 2 m, 5 m, or 10 m *1		
	Bend resistant	t Camera Cables			FZ-VSB	Cable length: 2 m, 5 m, or 10 m *2		
	Right-angle Ca	amera Cable *3			FZ-VSL	Cable length: 2 m, 5 m, or 10 m *1		
	Long-distance	Camera Cable			FZ-VS2	Cable length: 15 m *4		
oles	Long-distance	Right-angle Camera Cabl	e		FZ-VSL2			
Cable	Cable Extensi	on Unit			FZ-VSJ	Up to two Extension Units and three Cables can be connected. (Maximum cable length: 45 m *5		
	Monitor Cable				FZ-VM	Cable length: 2 m or 5 m		
	Parallel Cable	ń			FZ-VP			
õ	Diffusion Plate for	Narrow field of vision			FZ-SLC15-DL	_		
Peripheral Devices	Intelligent Camera	Wide field of vision			FZ-SLC100-DL			
al [LCD Monitor				FZ-M08	For Box-type Controllers		
her	USB Memory	256 MB			FZ-MEM256	Capacity: 256 MB		
erip		1 GB			FZ-MEM1G	Capacity: 1 GB		
ር በ	VESA attachm	nent			FZ-VESA	For installing LCD		
	Desktop Stand	dard		FZ-DS	integrated type controller			
Mous	9				-	Recommended Products (Optical Mouse) · Microsoft Corporation: Compact Optical Mouse, U81 Series		
Exterr	nal lighting				3Z4S-LT Series	-		

OMROL

Model	Remarks
Manufactured Required to control by MORITEX external lighting from	
Corporation 3Z4S-LT	
	by MORITEX

The 10-m Cable cannot be connected to the FZ-SLC or FZ-SZC Cameras.

*1. *2. *3.

The 10-m Cable cannot be connected to the FZ-SI2M, FZ-SLCII, or FZ-SZCII Cameras. This Cable has an L-shaped connector on the Camera end. The 15-m Cable cannot be connected to the FZ-SLCII or FZ-SZCII Cameras. *4.

*5. The maximum cable length depends on the Camera being connected, and the model and length of the Cable being used.

FZD Series (for 3D Measurements)

Item		Name	Model	Remarks
Controllers	Integrated with LCD	NPN	FZD-500-10	-
		PNP	FZD-505-10	
	Box-type	NPN	FZD-550-10	
		PNP	FZD-555-10	
Cameras	3D Vision Camera	Color	FZD-STC2M	Integrated Camera (installation distance: 24 cm max.)
Camera	3D Camera Base Plate	Short-distance Plate	FZD-CBS	Installation distance: max. 30 cm
peripherals		Medium-distance Plate	FZD-CBM	Installation distance: 30 cm to 1 m
		Long-distance Plate	FZD-CBL	Installation distance:1 to 2 m
3D Calibration to	ol		FZD-CAL	-
High-luminance lighting	Line pattern		FZD-LTW	White LEDs
	Original pattern		FZD-LTPW	White LEDs

CCTV Lenses

Models

Lens model	3Z4S-LE ML-0614	3Z4S-LE ML-0813	3Z4S-LE ML-1214	3Z4S-LE ML-1614	3Z4S-LE ML-2514	3Z4S-LE ML-3519	3Z4S-LE ML-5018	3Z4S-LE ML-7527	3Z4S-LE ML-10035
Appear- ance	30 dia. 30	30 dia. 34.5	30 dia. 34.5	30 dia. 24.5	30 dia. 24.5	30 dia.	32 dia. 37	32 dia. 42.5	32 dia. 43.9
Focal length	6 mm	8 mm	12 mm	16 mm	25 mm	35 mm	50 mm	75 mm	100 mm
Brightness	F1.4	F1.3	F1.4	F1.4	F1.4	F1.9	F1.8	F2.7	F3.5
Filter size	M27 P0.5	M25.5 P0.5	M27 P0.5	M27 P0.5	M27 P0.5	M27 P0.5	M30.5 P0.5	M30.5 P0.5	M30.5 P0.5

Extension Tubes

Model	3Z4S-LE-ML-EXR
	Set of 7 tubes (40 mm, 20 mm, 10 mm, 5 mm, 2.0 mm, 1.0 mm, and 0.5 mm) Maximum outer diameter: 30 mm dia.

Precautions

- Do not use the 0.5-mm, 1.0-mm, and 2.0-mm Extension Tubes attached to each other. Since these Extension Tubes are placed over the threaded section of the Lens or other Extension Tube, the connection may loosen when more than one 0.5-mm, 1.0-mm or 2.0-mm Extension Tube are used together.
- · Reinforcement may be required for combinations of Extension Tubes exceeding 30 mm if the Camera is subject to vibration.

Ratings and Specifications

Controllers

Model	NPN Output		FZ2-300	FZ2-300-10	FZ2-500	FZ2-500-10	FZ2-350	FZ2-350-10	FZ2-550	FZ2-550-10		
	PNP Output		FZ2-305	FZ2-305-10	FZ2-505	FZ2-505-10	FZ2-355	FZ2-355-10	FZ2-555	FZ2-555-10		
Connected Camera			FZ-S, FZ-SC, FZ-SLC15, FZ-SLC100, FZ-SZC15, FZ-SZC100		FZ-S, FZ-SC, FZ-SC2M, FZ-S2M, FZ-SLC15, FZ-SLC100, FZ-SZC15, FZ-SZC100		FZ-S, FZ-SC, FZ-SLC15, FZ-SLC100, FZ-SZC15, FZ-SZC100		FZ-S, FZ-SC, FZ-S2M, FZ-SC2M, FZ-SLC15 ,FZ-SLC100, FZ-SZC15, FZ-SZC100			
No. of Ca	ameras		2	4	2	4	2	4	2	4		
Processing resolution			640x480 (HxV)			640x480 (HxV)/ 1600x1200 (HxV) *1		V)	640x480 (HxV 1600x1200 (H			
No. of sc	enes		32									
of to	Connected to a FZ-SC	Connected to 1 camera	71		243		71		243			
logged images *2	Camera	Connected to 2 cameras	35x2		121x2		35x2		121x2			
-		Connected to 4 cameras	18x4		60x4		18x4		60x4			
	Connected to a	Connected to 1 camera	-		39		-		39			
	FZ-SC2M Camera	Connected to 2 cameras	-		19x2		-		19x2			
	Connected to 4 cameras		-		9x4		-		9x4			
Operation	n		Touch pen, m	iouse, etc.			Mouse or sim	ilar device				
Processing Items			More than 80 image inspection and support items including: Search (Pattern, Flexible Search, Fine Matching), Edge (Edge Position, Edge Pitch, Scan Edge Position, Scan Edge Width), Position (Circle Angle, ECM Search), Area (Gravity and Area, Labeling, Label Data), OCR/OCV (Character Inspection, Model Dictionary), Color Data, Defect, Classification, Date Verification, Position compensation, etc.									
Settings			Create series of processing steps by editing the flowchart (Help messages provided).									
Serial co	mmunications		RS-232C/422:1 channel									
Network	communication	IS	Ethernet 100BASE-TX/10BASE-T									
Parallel I	0		11 inputs (RESET, STEP, DSA, and DI 0 to 7), 26 outputs (RUN, BUSY, GATE, OR, READY, ERROR, STGOUT 0 to 3, and DO 0 to 15)									
Monitor in	nterface			ntroller and LCI (GA 1,024 x 76	D 12.1 inch TFT 8 dots)	color LCD	Analog RGB video output, 1 channel					
USB inte	rface		4 channels (supports USB 1.1 and 2.0)									
Power su	pply voltage		20.4 to 26.4 \	/DC								
Current	Connected to	FZ-SC	3.7 A max.	4.9 A max.	3.7 A max.	4.9 A max.	3.7 A max.	4.9 A max.	3.7 A max.	4.9 A max.		
con- sump-	Connected to	FZ-SCCCC	5 A max.	7.5 A max.	5 A max.	7.5 A max.	5 A max.	7.5 A max.	5 A max.	7.5 A max.		
tion	Connected to	FZ-S□2M	-		3.7 A max.	4.9 A max.	-		3.7 A max.	4.9 A max.		
Ambient	temperature ra	nge	Operating: 0 to 45°C, 0 to 50°C *3, Storage: -20 to 65°C (with no icing or condensation)									
Ambient	humidity range		Operating and storage: 35% to 85% (with no condensation)									
Weight			approx. 3.2 kg	approx. 3.4 kg	approx. 3.2 kg	approx. 3.4 kg	approx. 1.8 kg	approx. 1.9 kg	approx. 1.8 kg	approx. 1.9 k		
Accessories					ont panel), n Manual (Setur),	Please Read First, Instruction Manual (Setup)					

*1. Connected to a 2-million-pixel Camera.
*2. The number of logged images will vary when connecting multiple Cameras with different models.
*3. The operating mode can be switched from the Controller Menu settings.

Cameras

Item	FZ-SLC100	FZ-SLC15	FZ-SZC100	FZ-SZC15	FZ-S	FZ-SC	FZ-S2M	FZ-SC2M		
Image elements	Interline trans	fer reading all	Interline transfer reading all pixels, 1/1.8-inch CCD image elements							
Color/Monochrome	Color		Color	Monochrome Color						
Effective pixels	640x480 (Hx\	/)			<u>.</u>	-j	1600x1200 (HxV)			
Pixel size	7.4x7.4 μm						4.4x4.4 µm			
Shutter function	Electronic shu	utter; select shu	utter speeds from	n 1/10 to 1/50,0	00 s					
Partial function	12 to 480 line	12 to 480 lines 12 to 1200 lin								
Frame rate (image read time)	80 fps (12.5 n	80 fps (12.5 ms) 30 fps (33.3 ms)								
Visual field	13 to 100 mm *1	2.9 to 14.9 mm *1	13 to 100 mm *1	2.9 to 14.9 mm *1*2	Select a lens according to the visual field and installation distance.					
Installation distance	70 to 190 mm *1	35 to 55 mm *1	77.5 to 197.5 mm *1	47.5 to 67.5 mm	-					
LED class *3 (lighting)	Class 2		-		<u>.</u>					
Ambient temperature range		Operating: 0 to 50°C Operating: 0 to 50°C Storage: -25 to 60°C (with no icing or condensation) Storage: -25 icing or condensation)								
Ambient humidity range	Operating and	Operating and storage: 35% to 85% (with no icing or condensation)								
Weight	approx. 670 g	approx. 700 g approx. 500 g		approx. 55 g		approx. 76 g				
Accessories	Instruction Sh	Instruction Sheet and hexagonal wrench Instruction Sheet								

*1. Tolerance: ±5% max.

The length of the visual field is the lengths along the Y axis.
 Applicable standards: IEC 60825-1: 1993 + A1: 1997 + A2: 2001, EN 60825-1: 1994 + A1: 2002 + A2: 2001

LCD Monitor

Item	FZ-M08
Size	8.4 inches
Туре	Liquid crystal color TFT
Resolution	1,024 x 768 dots
Input signal	Analog RGB video input, 1 channel
Power supply voltage	12.6 to 26.4 VDC
Current consumption	approx. 0.7 A max.
Ambient temperature range	Operating: 0 to 50°C, storage: -25 to 60°C (with no icing or condensation)
Ambient humidity range	Operating and storage: 35% to 85% (with no icing or condensation)
Weight	approx. 1,2 kg
Accessories	Instruction Sheet and 4 mounting brackets


Camera Cable Extension Units

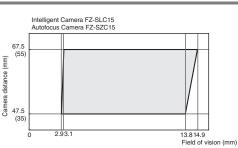
Item	FZ-VSJ					
Power supply voltage *1	11.5 to 13.5 VDC					
Current consumption *2	1.5 A max.					
Ambient temperature range	Operating: 0 to 50°C, storage: -25 to 60°C (with no icing or condensation)					
Ambient humidity range	Operating and storage: 35% to 85% (with no icing or condensation)					
Maximum Units connectable	2 Units per Camera					
Weight	approx. 240 g					
Accessories	Instruction Sheet and 4 mounting screws					

*1. A power supply must be connected to the Strobe Controller and Camera when connecting a FZ-SLC100/SLC15/SZC100/SZC15 and using a Strobe Controller (3Z4S-LT MLEK-C100E1TS2.)

*2. The current consumption is when every Camera and Strobe Controller is connected to a power supply.

Optical chart





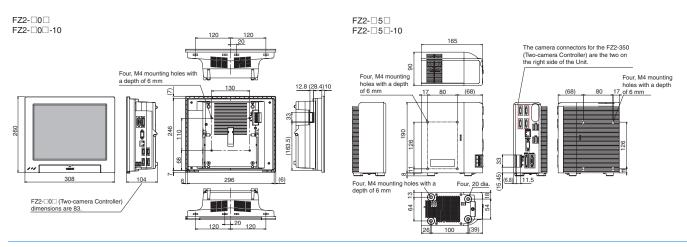
The value in parentheses is for the camera installation distance when using an Intelligent Camera.

•Be sure to check the Instruction Sheet packed with the product before using an Intelligent Camera or Autofocus Camera. •The lengths of the fields of vision given in the optical charts are the lengths of the Y axis.

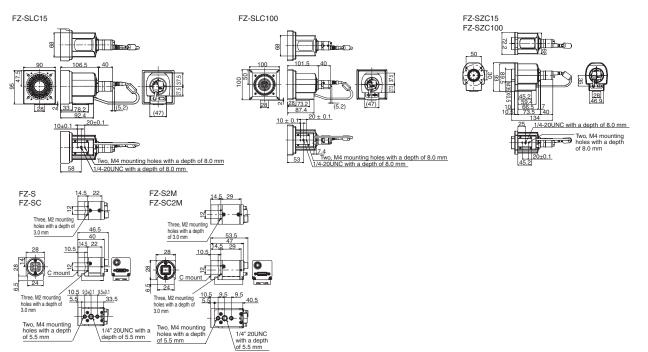


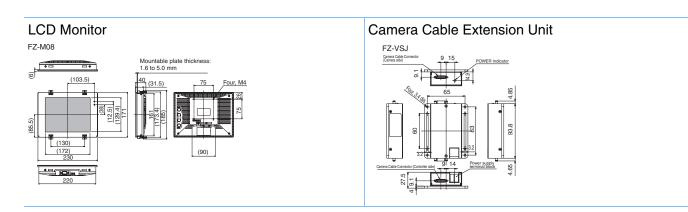
External Dimensions (Unit: mm)

FZ2-series Controllers



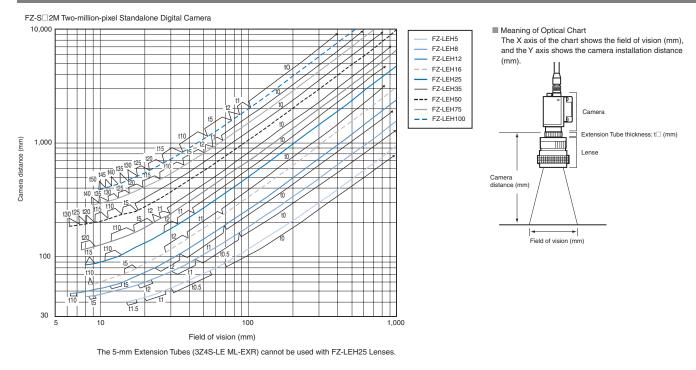
Cameras





OMRON

Optical Chart



Cat. No. Q21E-EN-01

In the interest of product improvement, specifications are subject to change without notice.

OMRON EUROPE B.V.

Wegalaan 67-69, NL-2132 JD, Hoofddorp, The Netherlands Phone: +31 23 568 13 00 Fax: +31 23 568 13 88 www.industrial.omron.eu